
<u>Alvin Memorial Stadium</u>

Locker Room & Sideline Setup

-2023 Football Season-



<u>WELCOME</u>

Welcome to Alvin Memorial Stadium. We look forward to hosting your school, and providing you with a professional and safe experience. Please let this welcome pamphlet serve as a guide for our facilities and amenities. If you require any specific arrangements that are not covered here, please let us know and we will do our best to accommodate. Thank you and good luck.

Ernie Garza, MBA, LAT Head Athletic Trainer District Lead Athletic Trainer egarza@alvinisd.net Rory Blevins, MAT, LAT, ATC, CES
Assistant Athletic Trainer
rblevins@alvinisd.net

Amber Fragoso, M.ED, LAT, ATC
Assistant Athletic Trainer
amfragoso@alvinisd.net

Shelby Lee, MS, LAT, ATC Assistant Athletic Trainer sxlee@alvinisd.net

Athletic Training Room Phone Number: (281) 245-2623

Emergency Action Plan


1305 W. Dumble St., Alvin, TX 77511 29.4153° N, 95.2554° W

Emergency Phone Protocol

- 1. Stay Calm!
- 2. Dial 9-1-1.
- 3. Instruct EMS the following information: "Report to Alvin High School and meet _NAME_ at Alvin Memorial Stadium as we have a student athlete in need of medical attention. Someone will meet you at the entrance and direct them where to go."
- 4. State directions to Alvin Memorial Stadium: "Take East Highway 6 toward Alvin High School. Turn onto North 2nd Street going south and continue onto South 2nd Street. Take a right at the stop sign onto W Dumble St, take a left onto College St, and then another left onto Stadium drive. Turn into the first turn of the visitor side parking lot and access the gate to the stadium straight ahead."

Locker Room

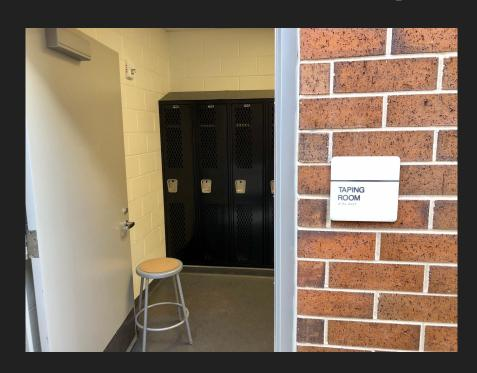




The red X indicates your locker room location. The taping room is directly adjacent to the locker room.

The inside of your locker room has a refrigerator, a taping table, and an Impact XL table for your use.

Taping Room





Visitor's Sideline

Amenities provided:

- Two 67 gallon Frio Hydration Lago Grande XL units
- One Impact Medic XL table
- One ice chest with injury ice and ice bags
- Refills for water and ice as needed
- Fans (as weather indicates)

Amenities <u>not</u> provided:

• There is <u>no</u> water hose connection on the visitor's sideline

Visitor's Sideline

